







Integral LED is a division of Integral Memory plc: Unit 6, Iron Bridge Close, Iron Bridge Business Park, London, NW10 OUF, UK

## Integral LED RGB Colour Changing Remote Control and Receiver ILRC001 / ILRC002

### 

### THE RECEIVER MUST ONLY BE CONNECTED TO A SUITABLE 12V/24V LED DRIVER.

#### IMPORTANT NOTICE

- This product should be installed according to the instructions in this guide and by a qualified electrical installer.
- All electrical work must be completed in accordance with the latest IET wiring regulations (formally IEE) for the UK or in accordance with all applicable regulations and laws in the country in which it is being installed.
- · Switch OFF power at the mains before installing the product.
- Always disconnect or switch off the power supply before making any adjustment to the wiring.
- · Observe the operating temperature of the product: -30C to +55C

Limited 5 Year Warranty. This LED Remote control and Receiver is for indoor use only. Improper installation, abuse or miss-powering of the remote control and receiver or failure to use the remote control and receiver for its intended use will void the warranty. Proof of purchase is required for all returns. Your statutory rights remain unaffected.

Please see www.integral-LED.com/warranty.

Questions? Please contact you supplier or see integral-LED.com

### 1. Introduction

### INTRODUCTION

The Integral LED RGB Colour Changing Remote Control and Receiver is designed to work with the Integral LED RGB Colour Strip. You will be able to change the colour of the strip in different colour modes to change the mood and look of your space instantly. You can also dim the strip to your ideal level. The strip can also switch between different colour modes on continuous basis to add excitement.

### 2. Parameter Receiver:

- · Compatible Remote: M3/M6
- Power Input: DC12V~DC24V
- Max Current Load: Max 3Ax3CH
- Max Output Power: 108W(12V)/216W(24V)
- Gray Scale Level: Max4096×4096×4096
- Working Temp.: -30°C~55°C
- Dimensions: L135×W30×H20(mm)
- Weight (N.W.): 47g

#### Remote:

- Working Voltage: 3V (battery CR2032)
- Working Frequency: 433.92MHz
- · Remote Distance: 40m~50m
- Working Temp.: -20°C~55°C
- Remote Dimensions: L104×W58×H9(mm
- Remote Holder Dimensions: L108×W63×H14(mm)
- Weight(N.W.): 42g

Total Weight (G.W.): 135g

### 3. Operating Instruction for Receiver

The Remote control has been matched to the receiver before leaving the factory, if deleted accidentally you can restore the ID as follows.

**Learning ID:** Short press the ID learning button on the receiver until the indicator light is on, then press any key on the remote control, the indicator light flashes several times. The ID is now activated.

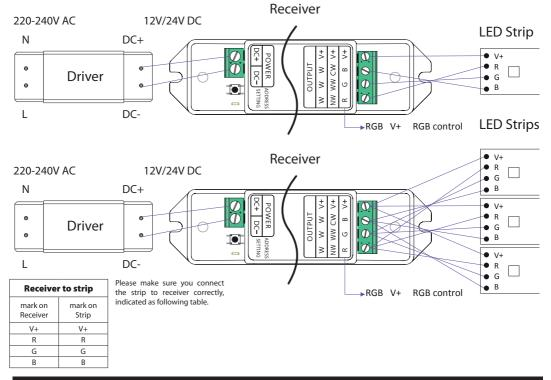
Cancel ID: Press ID learning button on the receiver for 5 seconds.

One receiver can be matched to up to 10 remote controls.



### 4. Wiring Diagram

RGB Control

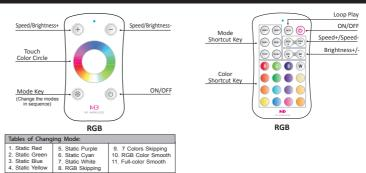


### 5. Operating Instruction for Remote Control

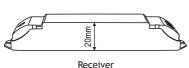
**Sleep mode:** when the touch remote unattended operation over 30s, it can automatically enter standby mode to extend battery life.

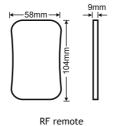
Press any of these four keys to continue.

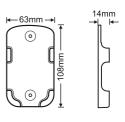
6. Product size



# 







Remote holder